
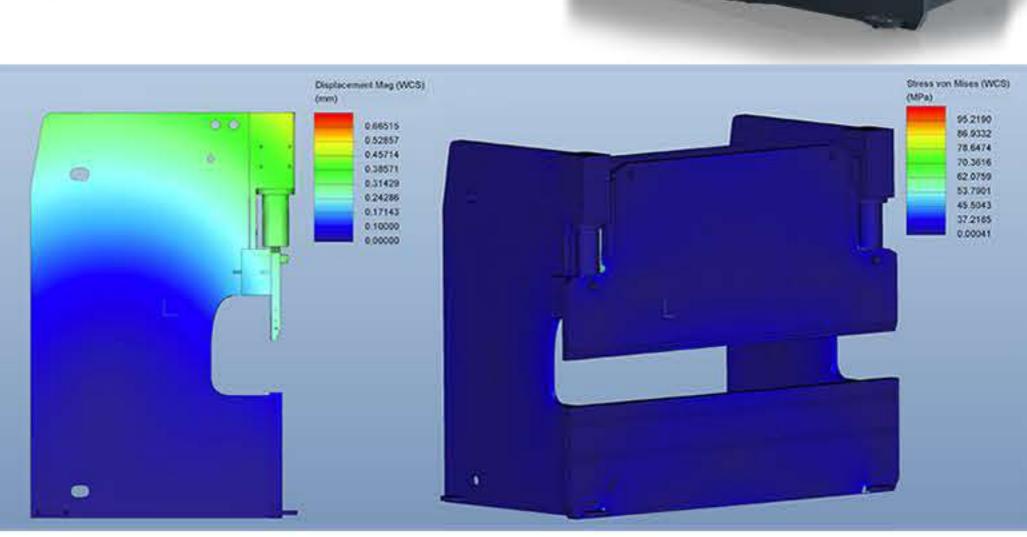
# WE67K-TOUCH CNC Electro-hydraulic Press Brake



## RIGID FRAME CONSTRUCTION & DUAL HYDRAULIC CYLINDERS

The foundation of every HARSLE press brake is a solid, mono-block frame made from mill certified, high -yield steel. As a result our press brakes perform accurately and reliably year after year. We're so confident in our frames that we offer a 10-year warranty with our standard machines.

Dual hydraulic cylinders located on either side of the ram provide faster approach speeds. The cylinders are synchronized to provide smooth motion resulting in precise ram positions to accuracies of .0004"

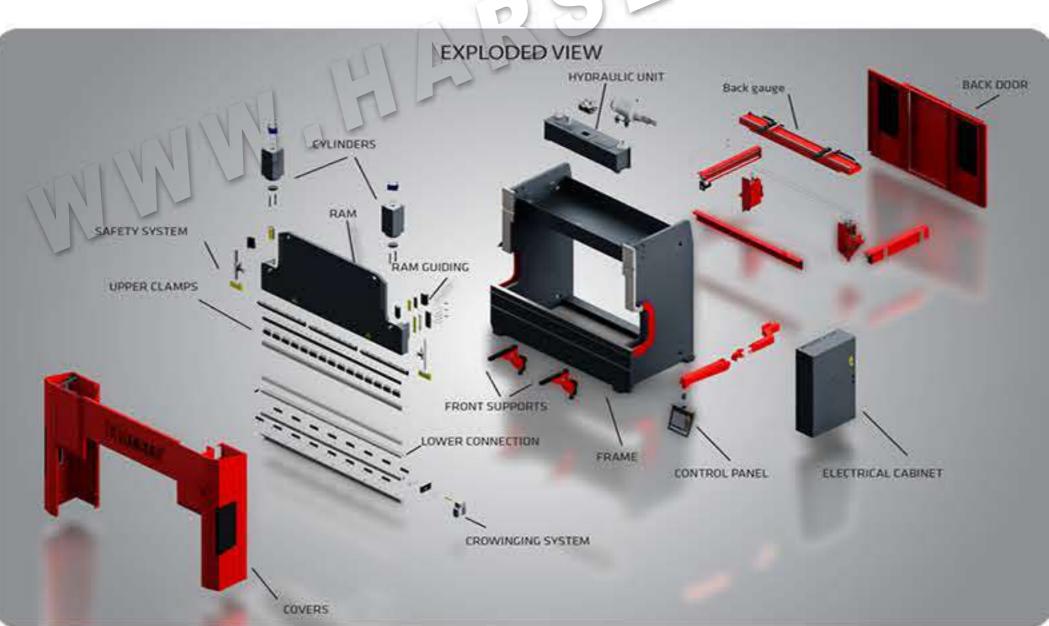


Harsle

# WIDE FRAME STANCE

HARSLE made press brakes can easily accommodate parts with deep bends and that require long tooling because of our open space design. Our machines typically have deeper throat depths, larger daylight spaces and longer stroke lengths than any manufacturer in the market.

We've also mounted the RAM GUIDING on the outside of the frame to maximize the distance between the side frames allowing our brakes to accommodate deep part flanges.



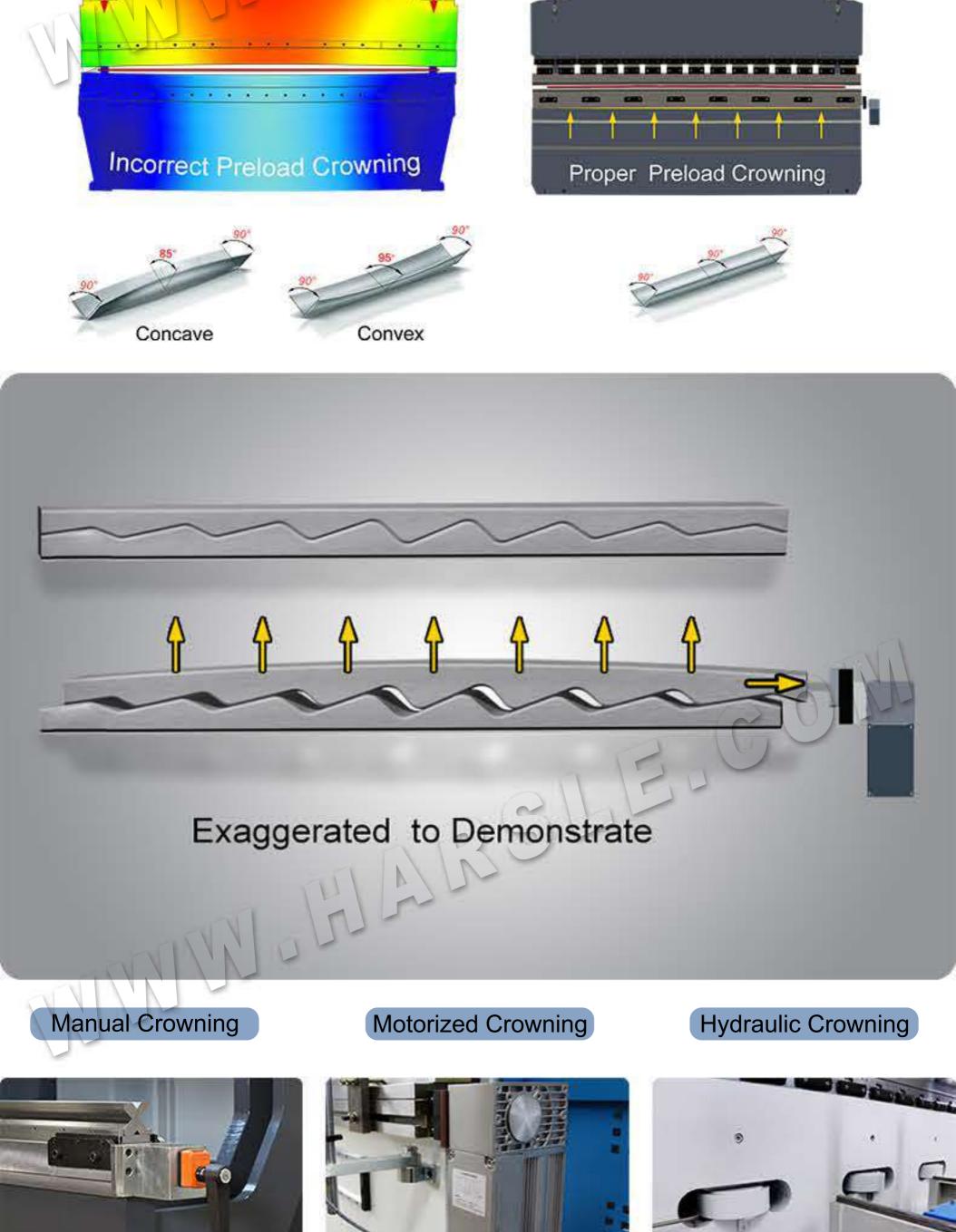
#### **CROWNING SYSTEMS**

Manual and CNC crowning ensures a constant bend angle across the full length of the machine. This is achieved by pre loading the machine, to offset any possible deflection under load or compensate for any tool wear, so that under load contacting surfaces are parallel to each other.

With CNC crowning systems the press brake control is preprogrammed with machine characteristics and deflection data. With manual crowning a simple spread sheet or chart can be easily developed for each application.

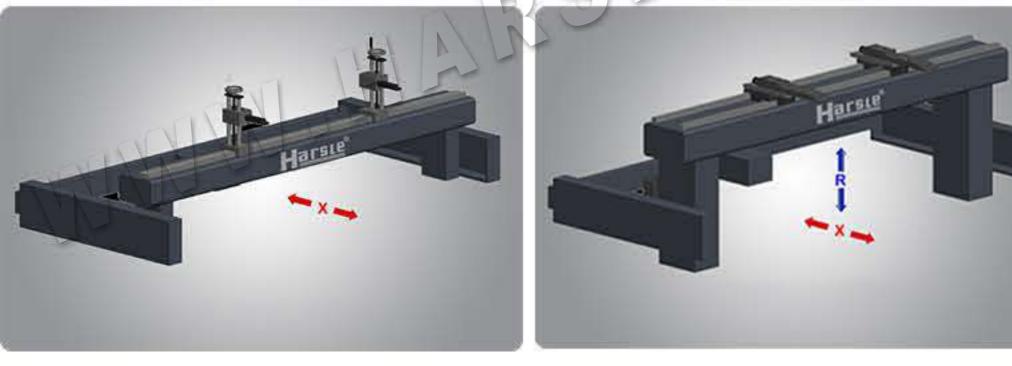
Harsle

Harste



## BACK GAUGE SYSTEMS

The correct back gauge for the application can have a substantial positive influence on production part volume and accuracy. The more intricate the parts, typically the more axes on the back gaugeyou should have. Volume of parts needs to be considered also. A smart, experienced brake press operator can bend, form and produce some very intricate parts without even a single axis back gauge. However, the more time it takes to form the correct part, the more costs you have in the part. So the best scenario would be to have an experienced operator with the correct back gauge system that will magnify their skills. But in today's market, smart, experienced Press Brake operators are getting hard to find. So the correct back gauge for the application will decrease costs per part by helping to make a good press operator, a great one. The less experience an operator is the more axes you should have. Also, experienced operators know the benefit of correct back gauge for applications. HARSLE is here to consult with you on your application requirements.



1 AXIS BACK GAUGE (X)

2 AXIS BACK GAUGE (X,R)

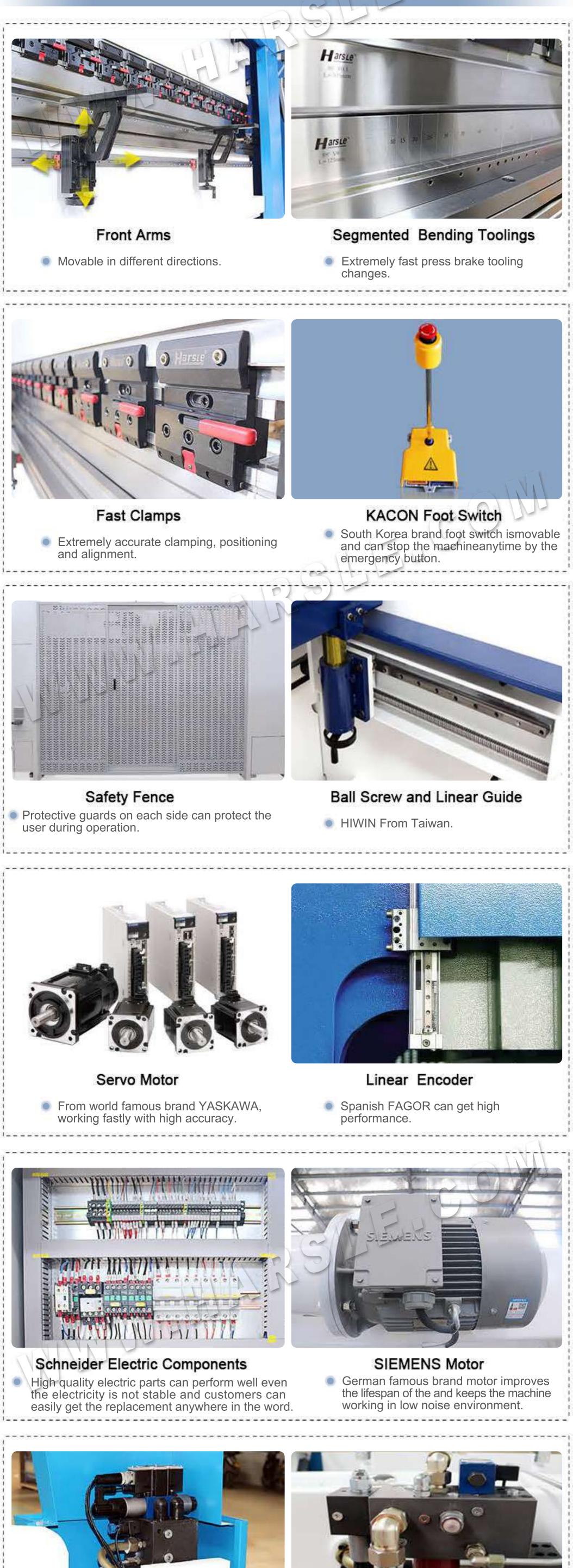
## STANDARD CONFIGURATION

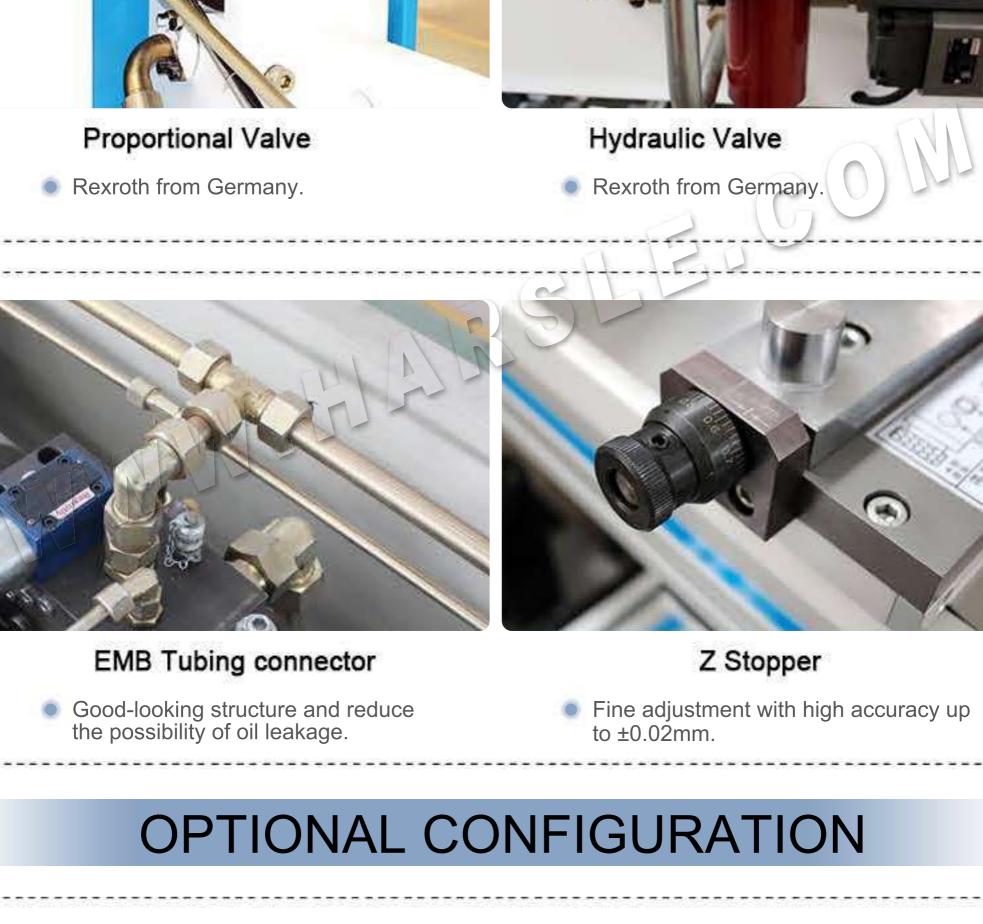


## **DA-58T Feature**

- 2D touch graphical programming
- 15" high resolution colour TFT ture color display
- Bending process calculation
- Deflection compensation control
- Servo and drive control modes
- Advanced Y-axis control algorithm, you can control the closed-loop valve can also control the open-loop valve
- Support up to 4+1 axis

#### **PRODUCT DETAILS**







Special Punch and Die




#### Hydraulic clamping System



AMADA Type Fast Clamp



KYOKKO Type Fast Clamp



Motorized Movable Z Stopper

Adjustable Z Stopper